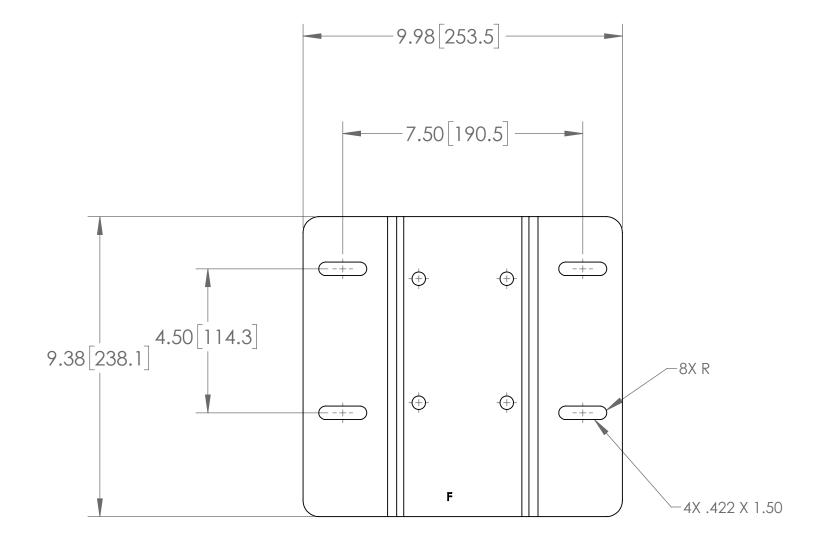
DIMENSIONS: INCHES AND [MILLIMETERS]									
A		B	C	D	F	F		н	
METALLIC PUMP HEAD	PLASTIC PUMP HEAD				L	1			
20.64 [524.3]	21.56 [547.6]	16.84 [427.7]	arphi6.54 [ $arphi$ 166]	Ø4.50 [Ø114.3]	Ø.62 [Ø15.7]	10.43 [264.9]	.187 [4.75]	10.74 [272.7]	10.49 [266.4]
20.52 [521.2]	21.44 [544.6]	16.72 424.7]	Ø6.30 [Ø160]	Ø4.33 [Ø110]	Ø.55 [Ø14]	10.25 [260.4]	.196 [5]	10.62 [269.7]	10.37 [263.4]
21.30 [541]	22.23 [564.7]	17.5 [444.5]	Ø 7.87 [Ø 200]	Ø 5.12 [Ø 130]	Ø.75[Ø19]	10.25 [260.4]	.236 [6]	11.40 [289.6]	11.15 [283.3]
	20.64 [524.3] 20.52 [521.2]	20.64 [524.3]21.56 [547.6]20.52 [521.2]21.44 [544.6]	20.64 [524.3]21.56 [547.6]16.84 [427.7]20.52 [521.2]21.44 [544.6]16.72 424.7]	A B C   METALLIC PUMP HEAD PLASTIC PUMP HEAD C   20.64 [524.3] 21.56 [547.6] 16.84 [427.7] Ø 6.54 [Ø 166]   20.52 [521.2] 21.44 [544.6] 16.72 424.7] Ø 6.30 [Ø 160]	A B C D   METALLIC PUMP HEAD PLASTIC PUMP HEAD B C D   20.64 [524.3] 21.56 [547.6] 16.84 [427.7] Ø 6.54 [Ø 166] Ø 4.50 [Ø 114.3]   20.52 [521.2] 21.44 [544.6] 16.72 424.7] Ø 6.30 [Ø 160] Ø 4.33 [Ø 110]	A B C D E   METALLIC PUMP HEAD PLASTIC PUMP HEAD B D E   20.64 [524.3] 21.56 [547.6] 16.84 [427.7] Ø 6.54 [Ø 166] Ø 4.50 [Ø 114.3] Ø .62 [Ø 15.7]   20.52 [521.2] 21.44 [544.6] 16.72 424.7] Ø 6.30 [Ø 160] Ø 4.33 [Ø 110] Ø .55 [Ø 14]	A B C D E F   METALLIC PUMP HEAD PLASTIC PUMP HEAD 16.84 [427.7] Ø 6.54 [Ø 166] Ø 4.50 [Ø 114.3] Ø .62 [Ø 15.7] 10.43 [264.9]   20.52 [521.2] 21.44 [544.6] 16.72 424.7] Ø 6.30 [Ø 160] Ø 4.33 [Ø 110] Ø .55 [Ø 14] 10.25 [260.4]	A B C D E F G (SQUARE KEY)   METALLIC PUMP HEAD PLASTIC PUMP HEAD 16.84 [427.7] Ø 6.54 [Ø 166] Ø 4.50 [Ø 114.3] Ø .62 [Ø 15.7] 10.43 [264.9] .187 [4.75]   20.52 [521.2] 21.44 [544.6] 16.72 424.7] Ø 6.30 [Ø 160] Ø 4.33 [Ø 110] Ø .55 [Ø 14] 10.25 [260.4] .196 [5]	A B C D F G (SQUARE KEY) H   METALLIC PUMP HEAD PLASTIC PUMP HEAD 16.84 [427.7] Ø 6.54 [Ø 166] Ø 4.50 [Ø 114.3] Ø .62 [Ø 15.7] 10.43 [264.9] .187 [4.75] 10.74 [272.7]   20.52 [521.2] 21.44 [544.6] 16.72 424.7] Ø 6.30 [Ø 160] Ø 4.33 [Ø 110] Ø .55 [Ø 14] 10.25 [260.4] .196 [5] 10.62 [269.7]

\_\_\_\_\_4

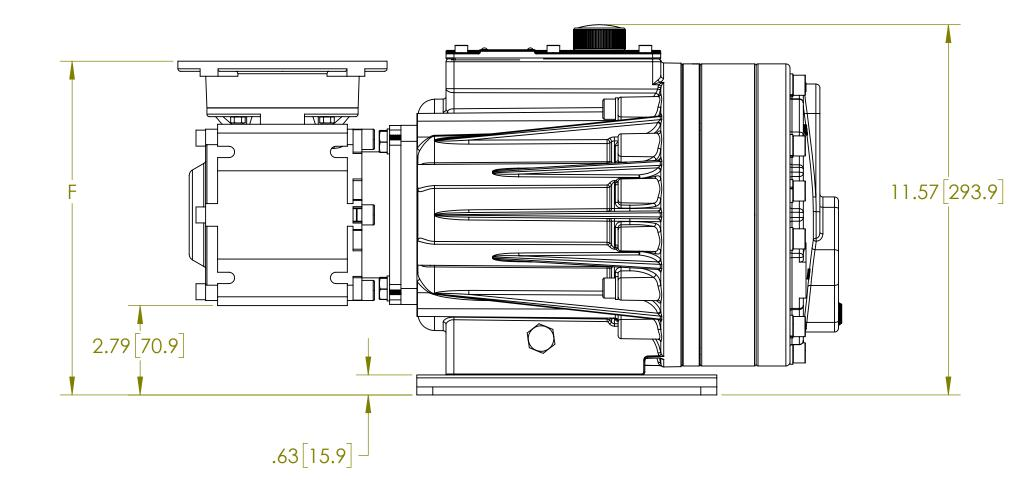
5



7

6





7

6

DWG NO P600 PUMP SERIES FB63

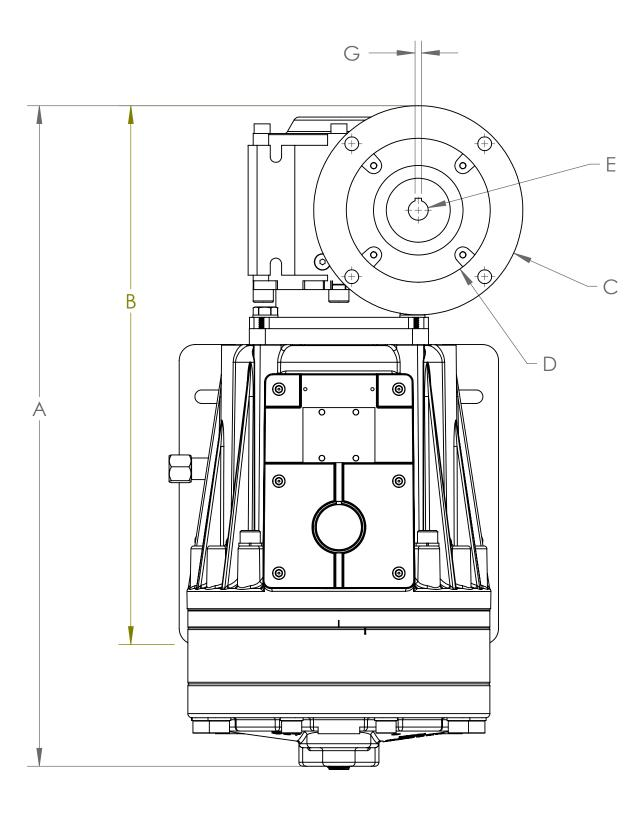
D

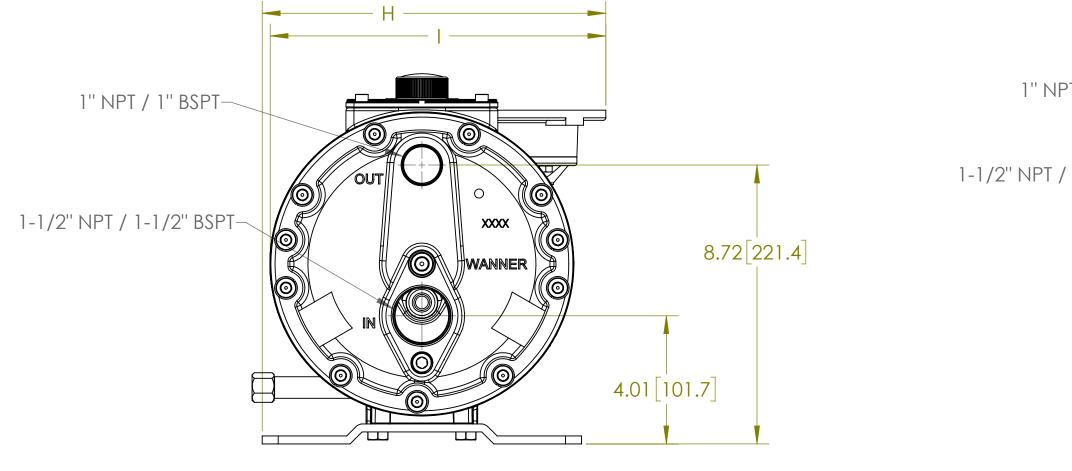
С

Α

8

8





METALLIC PUMP HEAD

4

4

5

OUTLINE DRAWING ALL DIMENSIONS ARE REFERENCE PROPRIETARY STATEMENT This document contains confidential and proprietary information and is not to be reproduced or the information contained therein disclosed to others without consent, in writing, from WANNER ENGINEERING INC.

3

3

2

	D
	С
NPT / 1" BSPT	В
Image: Constraint of the state of the s	A

1

F